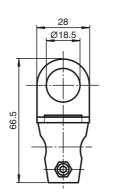
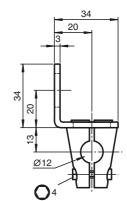


### **Dimensions**





# **Model Number**

#### MH 01-M18

Mounting brackets for sensors

#### **Features**

- Suitable for M18 sensors
- Simple and fast mounting

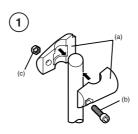
### **Technical data**

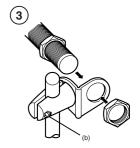
#### **Mechanical specifications**

Material

Clamping cylinder: Diecast zinc Support bracket: Steel

# **Installation instructions**





 $\textcircled{1} \quad \text{Fasten the two parts of the} \quad \textcircled{2} \\$ mounting clamp (a) loosely by means of the screw (b) and the nut (c) supplied.

Attach the mounting bracket (d) and then tighten the screw (b) in such a way that the bracket can still be turned. Tighten the screw fully after the sensor has been mounted and aligned.

Pepperl+Fuchs Group www.pepperl-fuchs.com